

ABNER CREEK LOGISTICS CENTER

PANATTONI'S HWY 101 CORRIDOR INDUSTRIAL DEVELOPMENT



891 Deyoung Rd, Greer South Carolina (Greenville-Spartanburg MSA)

PROPERTY HIGHLIGHTS

Central Location in Greenville – Spartanburg MSA in Hwy 101 Corridor

Proximity to GSP International Airport, BMW, BMW's Private Flyover Bridge (Under Construction) and the Inland Port

Excellent Ingress / Egress to I-85 via Hwy 101 & Brockman McClimon Rd

Ability to provide a campus-like environment with tenant controlled auto and trailer parking

÷``@`

0

<u>-</u>(_____

fiiii

- Located in Opportunity Zone
- ┥┝

Ability to Subdivide to +/-50,000 SF

Available for Immediately Occupancy

36 Docks, 2 Drive in Doors Base Building to be Delivered Move-In Ready -1,855 SF of Office, 25' fc Lighting, 17 of the 36 Docks w/ Levelers, 3 HVLS Fans



SITE PLAN





Power: Duke Energy



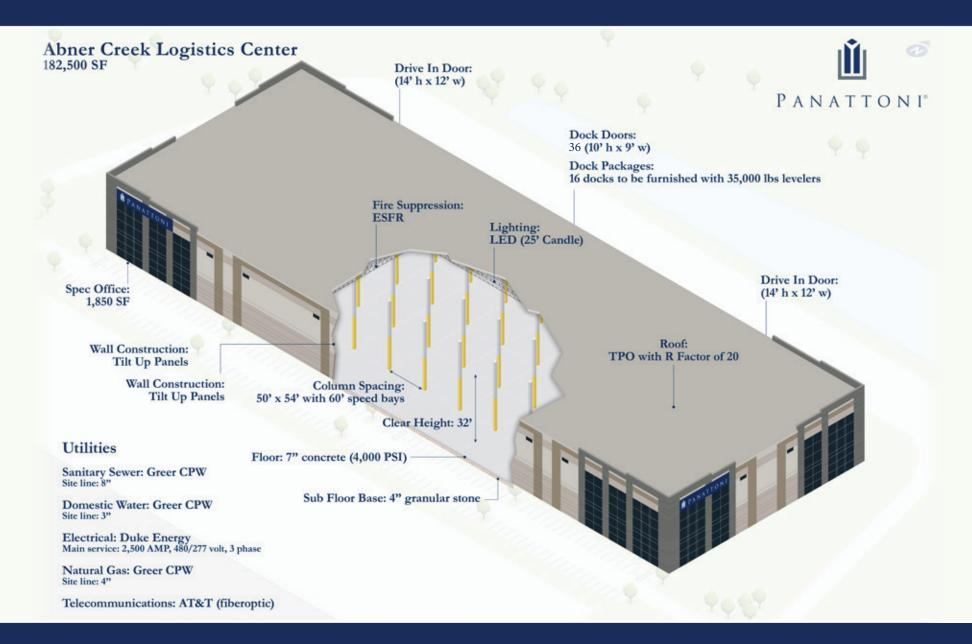


Drew Nations Development Manager | Panattoni +1 704 989 0331 dnations@panattoni.com

Marcus Cornelius Vice President | CBRE +1 864 527 6081 marcus.cornelious@cbre.com



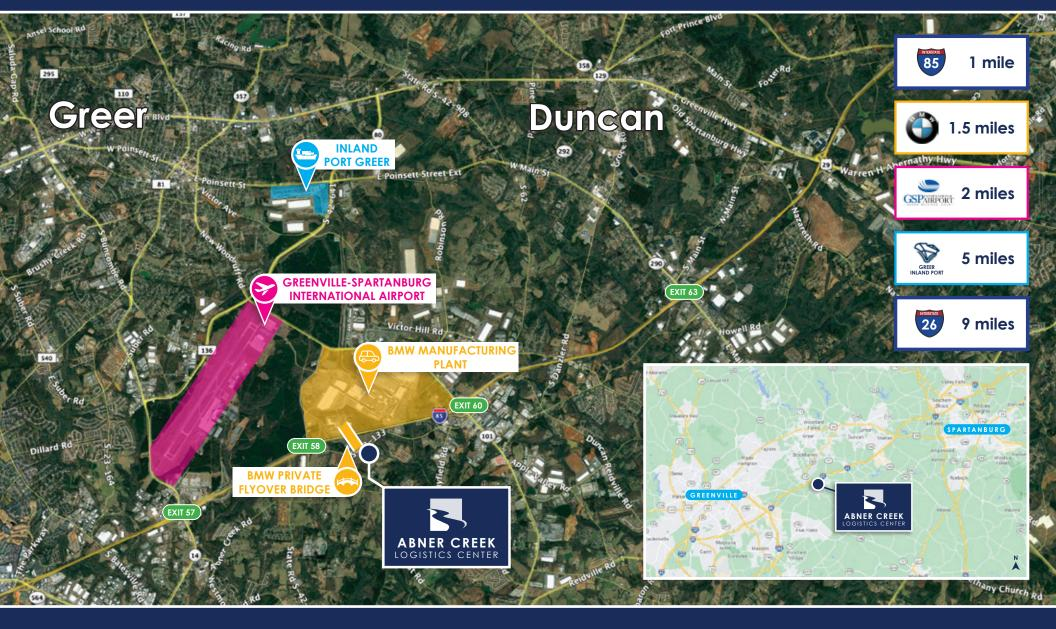
BUILDING SPECIFICATIONS



Drew Nations Development Manager | Panattoni +1 704 989 0331 dnations@panattoni.com Marcus Cornelius Vice President | CBRE +1 864 527 6081 marcus.cornelious@cbre.com



LOCATION OVERVIEW



Drew Nations Development Manager | Panattoni +1 704 989 0331 dnations@panattoni.com Marcus Cornelius Vice President | CBRE +1 864 527 6081 marcus.cornelious@cbre.com



WHY UPSTATE, SC?

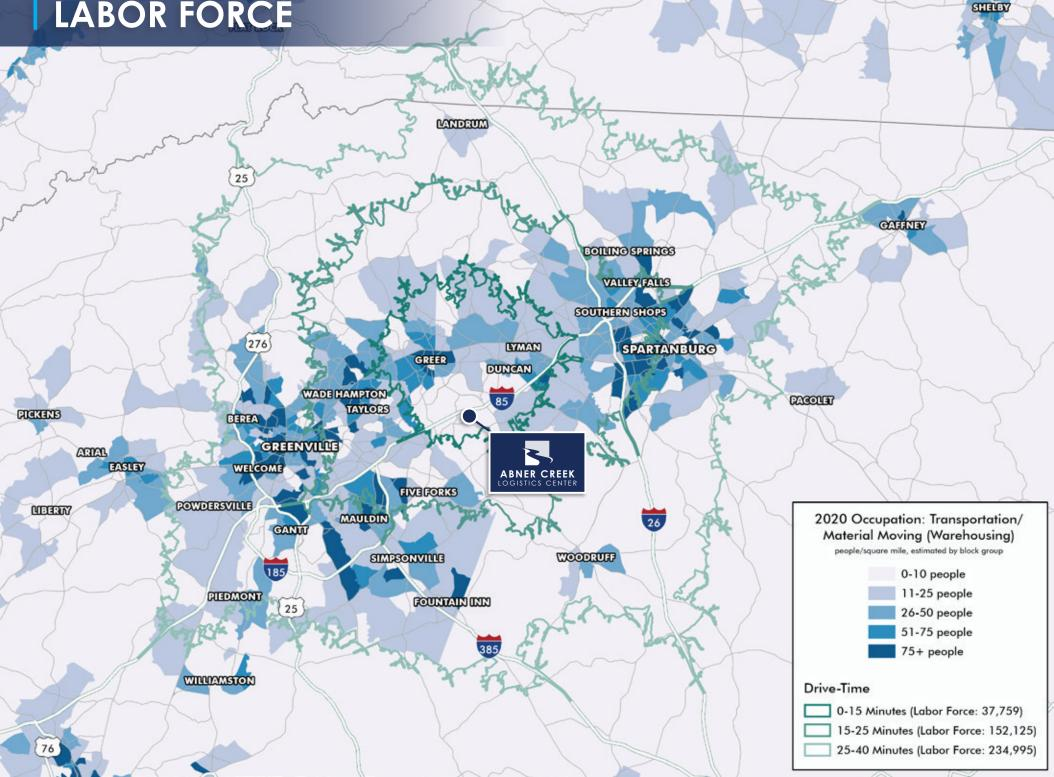
The Greenville-Spartanburg area is the most active business district in South Carolina. With a host of businesses and central Southeast connectivity, the area is home to 1.3M People and some of the Southeast's largest companies.

GREENVILLE-SPARTANBURG BY THE NUMBERS 1.3MM 1.3% 25% 613k 4.3% **5.8MM SF** of Population Total **Projected Annual** Labor Unemployment Industrial Development Population **Population Increase** are Millenials **Under Construction** Force Rate **MAJOR CORPORATE RELOCATIONS & EXPANSIONS IN 2021 U** United **MAGNA** fitesa OSHKOSH Community Bank MAGNA MIRRORS JIDA INDUSTRIAL SOLUTIONS **\$4.5MM Investment \$100MM Investment \$150MM Investment** \$31MM Investment **\$24.8MM Investment** 227 Jobs 78 Jobs (Relocation) 40 Jobs (Expanding) 1,000 Jobs 300 Jobs R R D R R R R R **NOTABLE UPSTATE HQs & CORPORATIONS EXCELLENT INFRASTRUCTURE** 8 8 8 . 000 PORTS AIR **Inland Port Green** Greenville Downtown Airport (GUM) Spectrum AMEGO ()KI Logistics MICHELIN Overnight rail from Charleston, SC • The busiest general aviation airport in SC More than 48,000 take-off and landings each year • 13 of 15 top container lines <60 min average two way truck turn FLUOR. Se POWER milliken **JTEKT** 500 ton barge crane **GSP** International Airport NUTRA 29 days from Shanghai to Atlanta Serves 2.3M passengers per year via 6 major airlines • \$2.6B in planned CAPEX Transports nearly 60,000 tons every year Home to a 120,000 SF FedEx facility Accessibility to Port of Charleston PROCH oobē CONFLUENCE O elliott davis **ROADS & INTERSTATES** RAIL Accessible via SMGE **Two Major** Interstates 85, 26 and 385 & PRISMAREAUTH. American Services.Inc. Conterna 🔄 scansource **Commercial Railroads:** US Hwys 25, 29, 123 and 276 Norfolk Southern & In a 1-day Truck Drive: CSX Corporation 107MM of the US Population 总 🔨 Pinnacle **KENTWOOL** Amtrak Passenger Rail Charlotte, Atlanta, Charleston, Washington D.C., Nashville, OTHERN TH to Many Major Cities Baltimore, Louisville, Indianapolis and Pittsburgh

DRIVE TIMES



LABOR FORCE



WHY PANATTONI?

35 Years | 35 Offices | 444 Million SF Developed | 2,500 Clients

Drew Nations Development Manager | Panattoni +1 704 989 0331 dnations@panattoni.com

.

Marcus Cornelius Vice President | CBRE +1 864 527 6081 marcus.cornelious@cbre.com

11 H H

